

Application News

Liquid Chromatography Mass Spectrometry

High-Speed Analysis of Mycophenolic Acid in Plasma Using Triple Quadrupole LC/MS/MS (LCMS-8050)

No.C124

Mycophenolate mofetil is an immunosuppressive drug used to treat a refractory rejection after renal transplantation.

This article introduces an example of high-speed analysis of mycophenolic acid in plasma using the LCMS-8050 high-sensitivity triple quadrupole mass spectrometer. Although a simple method of sample pretreatment was used that involves only deproteinization, the quantitative results obtained were excellent in terms of accuracy and precision.

Fig. 1 Structural Formula of Mycophenolate Mofetil and Mycophenolic Acid

■ Sample Pretreatment

The pretreatment workflow is shown in Fig. 2. Standard (STD) samples with concentration of 0.2, 0.6, 2, 6, and 20 μ g/mL in plasma were prepared to create a calibration curve, and QC samples with concentration of 0.5, 5, and 15 μ g/mL in plasma were prepared to validate the analysis results. An internal standard solution and acetonitrile were added to these standard samples and QC samples, and the deproteinized supernatant was then diluted in water and used for analysis. The stable isotope-labeled compound of mycophenolic acid (mycophenolic acid-d3) was used as the internal standard solution.

The pretreatment method used is simple and requires no labor-intensive steps such as solid phase extraction, which allows pretreatment to be performed at low cost and in a short period of time.

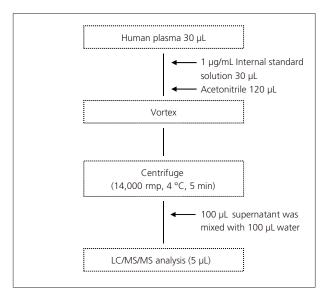


Fig. 2 Pretreatment Workflow

LC/MS/MS Analytical Conditions

LC/MS/MS analytical conditions are shown in Table 1, and MRM transitions are shown in Table 2. A Shimpack GIS column was used, and separation was performed in reverse-phase mode. Electrospray ionization (ESI) was used as the method of ionization, and MRM measurements were performed in positive ion mode.

Table 2 MRM Parameters

Compound Name	Polarity	MRM Transition
Mycophenolic acid	+	321.40 > 207.30
Mycophenolic acid-d3	+	324.40 > 210.30

Table 1 Analytical Conditions

Column

Mobile Phase
Analysis Time
Flowrate
Injection Volume
Pobe Voltage
DL Temperature
Block Heater Temperature
Interface Temperature
Nebulizing Gas Flow
Tolumn Heating Gas Flow
Hobile Phase
Shim-pack GIS (75 mm L. × 2.1 mm I.D., 3 µm)
Acetic acid in water / Acetonitrile = 1 / 1
Acetic acid in water / Acetonitrile = 1 / 1
Acetic acid in water / Acetonitrile = 1 / 1
Acetic acid in water / Acetonitrile = 1 / 1
Acetic acid in water / Acetonitrile = 1 / 1
Acetic acid in water / Acetonitrile = 1 / 1
Acetic acid in water / Acetonitrile = 1 / 1
Acetic acid in water / Acetonitrile = 1 / 1
Acetic acid in water / Acetonitrile = 1 / 1
Acetic acid in water / Acetonitrile = 1 / 1
Acetic acid in water / Acetonitrile = 1 / 1
Acetic acid in water / Acetonitrile = 1 / 1
Acetic acid in water / Acetonitrile = 1 / 1
Acetic acid in water / Acetonitrile = 1 / 1
Acetic acid in water / Acetonitrile = 1 / 1
Acetic acid in water / Acetonitrile = 1 / 1
Acetic acid in water / Acetonitrile = 1 / 1
Acetic acid in water / Acetonitrile = 1 / 1
Acetic acid in water / Acetonitrile = 1 / 1
Acetic acid in water / Acetonitrile = 1 / 1
Acetic acid in water / Acetonitrile = 1 / 1
Acetic acid in water / Acetonitrile = 1 / 1
Acetic acid in water / Acetonitrile = 1 / 1
Acetic acid in water / Acetonitrile = 1 / 1
Acetic acid in water / Acetonitrile = 1 / 1
Acetic acid in water / Acetonitrile = 1 / 1
Acetic acid in water / Acetonitrile = 1 / 1
Acetic acid in water / Acetonitrile = 1 / 1
Acetic acid in water / Acetonitrile = 1 / 1
Acetic acid in water / Acetonitrile = 1 / 1
Acetic acid in water / Acetonitrile = 1 / 1
Acetic acid in water / Acetonitrile = 1 / 1
Acetic acid in water / Acetonitrile = 1 / 1
Acetic acid in water / Acetonitrile = 1 / 1
Acetic acid in water / Acetonitrile = 1 / 1
Acetic acid in water / Acetonitrile = 1 / 1
Acetic acid in water / Acetonitrile = 1 / 1
Acetic acid in water / Acetonitrile = 1 / 1
Acetic acid in water / Acetonitrile = 1 / 1
Acetic acid in water / Acetonitrile = 1 / 1
Acetic acid in water / Acetonitrile = 1 / 1
Acet

Analysis Results

The calibration curve for mycophenolic acid in plasma is shown in Fig. 3, and the chromatograms for blank sample and each sample used for calibration are shown in Fig. 4.

Good linearity was obtained over the 0.2 to 20 μ g/mL range of sample concentration in plasma, with a correlation coefficient of 0.999 or higher.

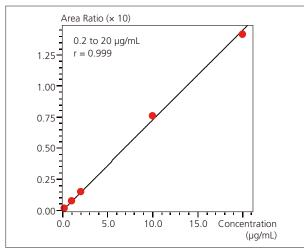


Fig. 3 Calibration Curve for Mycophenolic Acid

The accuracy and repeatability of each point on the calibration curve for mycophenolic acid concentration in plasma is shown in Table 3. Good results were obtained for all points on the calibration curve, with repeatability of 5 % or below and accuracy within 100 ± 10 %.

Table 3 Measurement Results of Standard Sample in Plasma

	Concentration in Plasma (µg/mL)	Accuracy (%)	Concentration Repeatability (%)
STD1	0.2	94.9	3.68
STD2	0.6	101.8	4.38
STD3	2	101.1	3.55
STD4	6	104.7	3.05
STD5	20	97.5	3.22

QC sample measurement results are shown in Table 4. The results obtained were sufficiently precise and accurate, with repeatability of 5 % or below and concentration accuracy of 100 to 110 %.

Table 4 Measurement Results of QC Samples

	Concentration in Plasma (µg/mL)	Accuracy (%)	Concentration Repeatability (%)
QC 1	0.5	108.5	1.60
QC 2	5	104.9	3.66
QC 3	15	103.5	2.55

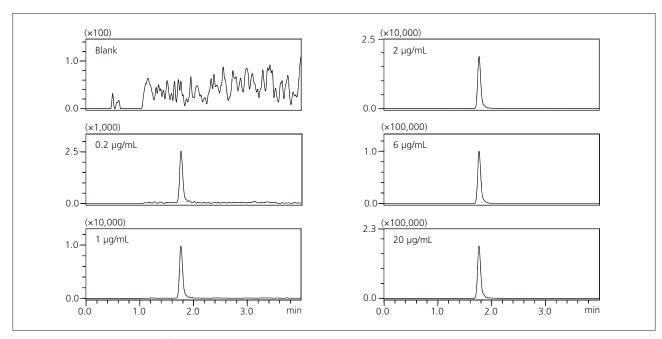


Fig. 4 Chromatograms for Blank Sample and Samples with Mycophenolic Acid Spiked at Each Concentration in Plasma

This Application News was created with the cooperation of the Pharmaceutical Sciences Department of Tohoku University Hospital.

Notes: • The products mentioned in this article have not received approval for use as medical devices based on the Pharmaceutical and Medical Device Act. • The analytical methods mentioned in this article cannot be used for diagnostic purposes.

First Edition: May. 2016



Shimadzu Corporation www.shimadzu.com/an/

For Research Use Only. Not for use in diagnostic procedure.

This publication may contain references to products that are not available in your country. Please contact us to check the availability of these products in your country.

The content of this publication shall not be reproduced, altered or sold for any commercial purpose without the written approval of Shimadzu. Company names, product/service names and logos used in this publication are trademarks and trade names of Shimadzu Corporation or its affiliates, whether or not they are used with trademark symbol "TM" or "®". Third-party trademarks and trade names may be used in this publication to refer to either the entities or their products/services. Shimadzu disclaims any proprietary interest in trademarks and trade names other than its own.

The information contained herein is provided to you "as is" without warranty of any kind including without limitation warranties as to its accuracy or completeness. Shimadzu does not assume any responsibility or liability for any damage, whether direct or indirect, relating to the use of this publication. This publication is based upon the information available to Shimadzu on or before the date of publication, and subject to change without notice.